

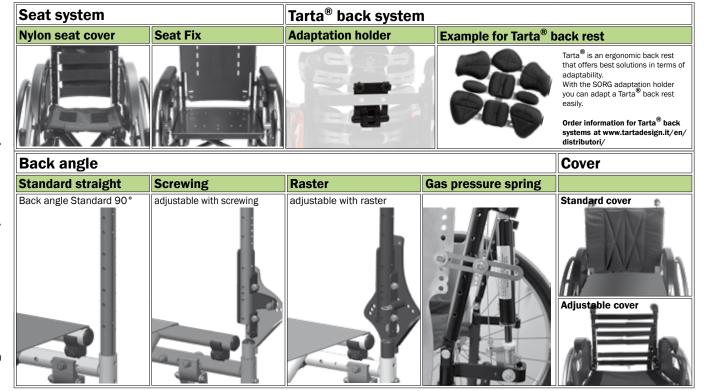


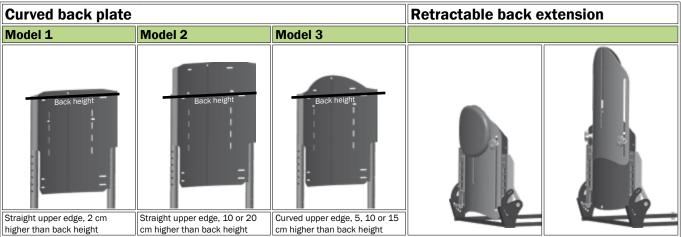
	German Aid	Index N°	18.50.03	.1079				
	Activity wheelcha					II		
	frame straight or wheel lock, pneu	abducted, b	ack cover, adju			, ,		
	☐ Qu	otat	ion		☐ Order			=
User/ID number	Delivery addre				Billing addr			Ī
Please fill in with block letters)	(Please fill in with b		any stamp		same as deliv			
First and surname	Contact person							
Health insurance company	Date/Signature							_
Frame			Measures	S (Please note our	r information page "Co	nfigurations and Adju	ustments" at the end of this order form))
Frame design			Seat width	(N° 10)		Seat depth	(N° 11)	
☐ straight (from SW 28)	☐ 6 cm abduction	on	+ 2 cm extens	ion each		+ 4 cm extens	ion each	
	í		□ 24 □ 26 [□ 32 □ 34 [□ 26 □ 28 [□ 34 □ 36 [
N° 597496	N° 597497							
Measures (Please note our i	information page "Config	gurations and Adj	justments" at the en	d of this order forn	n)		cf. example on p.4	
Back height (N° 12)	В	ack heigh	t (N° 12)		Seat heigh	t	Lower leg length	
back tube standard + 5 cm extension each ☐ 25 cm (25)	+	5 cm extension	n each		Seat height back the user (LLL):		1. Real lower leg length o the user (LLL):	f
□ 30 cm (30)			52) 🗆 30 cm (52) 🗆 40 cm (cm			
□ 35 cm (35) □ 40 cm (40)] 45 cm (45		,	Seat height front 2. Cushion th		2. Cushion thickness (CT)	
The back tubes can be extended in 2.5 c					cf. table on p.14		cm	
Frame extension by 4 o	cm backwards)						Ī
Shifting of the center o	of gravity			Frame cor	struction fo	r seat shells		
Frame extension by 4 cm backwards for the adjustment of a VERY ACTIVE center of gravity. The complete seat moves backwards by 4 cm. Incl. frame extension by 4 cm backwards incl. shifting of the back tubes by 4 cm backwards incl. shifting of the seat plate (SeatFix) by 4 cm backwards at constant seat depth Please indicate the actual seat depth of the user in the field "seat depth". Frame extension by 4 cm backwards for the inthis, you can compensate the installation depth without nylon seat cover and back cover incl. stabilizer bar / extension of the frame the seat tubes by 4 cm backwards In the field "seat depth" please indicate the sudepth of the seat shell back! e.g.: seat depth us install. depth				of a seat shell back. by 4 cm backwards / shifting of m of: SD user PLUS installation	of			
Possible from seat depth 30 N° 597498				N° 597499	m seat depth 30			=
Colours				<u>- </u>				Ī
Finish alternatives	Moderate met	allic effect	(except for black a	n Ultramarine)	Special colo	urs (without addi	itional charge, except for Nightblue)
☐ Shiny	☐ Zinc Yellow (0:	,	Dark Green (19	5)	Strong metallic		rmant colours:	Ī
	☐ Pure Orange (: ☐ Pastel Blue (2	,	Crimson (04) Dark Blue (16)	.	☐ Silver Metalli	. ,	Apple Green Dormant (18) Fire Red Dormant (45)	
□ Matt Not possible with special colours!	☐ Pastel Blue (20) ☐ Dark Blue (16) ☐ Brilliant Blue (08) ☐ Cream White (17)				☐ Violet Dormant (50) Coarse structured surface: Dormant col. with additional charge		je	
Nº 1561	☐ Girly Pink (19) ☐ Black (31) ☐ Coarse Black (27) ☐ Nightblue Dorm. (47) ☐ Chrome Yellow (06) ☐ Ultramarine Blue (37)							
Design package color				d colours can		r website in the	e area equipment)	
□ anodized Blue (01) □ anodized Red (02) □ anodized Green (03) □ anodized Gold Orange (04) □ anodized Violet (05)	The following par Assembly group wheel spacer), ha The design pack ting.	caster (fork, and rims	caps, adapter,		anodized colour	s by choosing a tainless steel, N	e in the design package luminum hand rims. (not Maxgrepp, PVC, double, nob c	or
Nº 1571	p.			II.				- 1

1



piece - pcs pair - P net price - NP additional charge - AC lower leg length - LLL cf. - configuration





Seat and back cushions				
Standard cushion	Anatomical cushion	Cushion without cover	Breathable cover black	Breathable cover red
Breathable cover grey	Breathable cover green	Breathable cover yellow	Breathable cover orange	Breathable cover blue





Seat			Back unit	
Nylon seat cover	SeatFix	SeatFix Lock	Tarta® back system	
Nylon seat cover, adjustable, with storage bag Seat depth growable by 4 cm Colour:	Firm aluminium seat plate for optimized support of pelvic, plugged and removable Seat depth only growable with seat extension N° 191107	Cocking device for Seat-Fix, double-sided mounting under the seat N° 192021 Seat extension Seat extension for SeatFix (3 cm)	Adaptation holder for Tarta bac drop for back angle adjustable of for standard back angle (Normal) - Mounting possible from SW26 - Only in combination with stability. - The back height can not be selected - Not possible with back angle with screwing / curved back plate, back angle with gas pressure deformed information for Tarta back system and instructions at www.tartadesign.it/en/distributor	with raster (N°6109) 1°6237) zer bar N°6400 ected when Tarta back system is th ck cover evice
N° 1914	N° 1926	N° 191107	N° 611705	
Back unit				
Back angle			Back cover	
	Back angle firmly adjustable with screwing from 80°-105°, incl. stabilizer bar N° 6231 Back angle adjustable with raster and completely stowable, incl. stabilizer bar	Back angle steplessly adjustable by 30° with gas pressure device, incl. stabilizer bar (from BH 35). Extendable push handles and anti tipper required! Not with N° 597498 (shifting of the gravity center) Not approved for transportation in a passenger vehicle! Not in combination with Standard back cover N° 6710	Standard cover □ black □ red □ blue □ grey Not in combination with back angle N°6107	Adjustable cover with strap system, incl. back cushion (thickness 2 cm) Breathable Betex cover black (20) blue (21) red (22) grey (23) green (24) yellow (25) orange (27) The Betex colours yellow green and orange will be combined with GREY nylon, the co
N° 6400	N° 6109	Desk side guards and long side guards are not detachable or swiveling outwards. N° 6107	N° 6710	lours black, blue, red and grey with BLACK nylon.
	11 0105			IV 070±
			Datus at abla ba ala	
Curved back plate			Retractable back 6	
Curved back plate	Model 2	Model 3		Restrictions in combination with curved back plate
Curved back plate	Model 2	Firm curved back plate, BH+5 cm; cavity:	Back extension up to 17.5cm, with detachable head pad; weight saving in comparison to a head rest ca. 1000 g Only in combination with curved back plate, not possible for head rest (N° 6861) and foil for curved back plate (N° 2527). Unsuitable as a headrest	• from SW28 with standard back angle 90°(6237) • from SW30 with adjustable back angle (6109 / 6231 / 6107)
Curved back plate Model 1 Firm curved back plate, BH+2 cm; cavity: 15 mm (015) 30 mm (030)	Firm curved back plate, BH+10 cm; cavity:	Firm curved back plate, BH+5 cm; cavity:	Back extension up to 17.5cm, with detachable head pad; weight saving in comparison to a head rest ca. 1000 g Only in combination with curved back plate, not possible for head rest (N° 6861) and foil for curved back plate (N° 2527). Unsuitable as a headrest for the transport of a disabled person in a passenger	Restrictions in combination with curved back plate • from SW28 with standard back angle 90°(6237) • from SW30 with adjustable back angle (6109 / 6231 / 6107) Model 1: • from BH 35 cm Model 3: • from BH 35 cm
Curved back plate Model 1 Firm curved back plate, BH+2 cm; cavity: 15 mm (015) 30 mm (030)	Firm curved back plate, BH+10 cm; cavity:	Firm curved back plate, BH+5 cm; cavity:	Back extension up to 17.5cm, with detachable head pad; weight saving in comparison to a head rest ca. 1000 g Only in combination with curved back plate, not possible for head rest (N° 6861) and foil for curved back plate (N° 2527). Unsuitable as a headrest for the transport of a disa-	Restrictions in combination with curved back plate • from SW28 with standard back angle 90°(6237) • from SW30 with adjustable back angle (6109 / 6231 / 6107) Model 1: • from BH 35 cm Model 3: • from BH 35 cm
Curved back plate Model 1 Firm curved back plate, BH+2 cm; cavity: 15 mm (015) 30 mm (030) 50 mm (050)	Firm curved back plate, BH+10 cm; cavity: 15 mm (115) 30 mm (130) 50 mm (150) BH+20 cm; cavity: 15 mm (215) 30 mm (230) 50 mm (250)	Firm curved back plate, BH+5 cm; cavity:	Back extension up to 17.5cm, with detachable head pad; weight saving in comparison to a head rest ca. 1000 g Only in combination with curved back plate, not possible for head rest (N° 6861) and foil for curved back plate (N° 2527). Unsuitable as a headrest for the transport of a disabled person in a passenger vehicle!	Restrictions in combination with curved back plate • from SW28 with standard back angle 90°(6237) • from SW30 with adjustable back angle (6109 / 6231 / 6107) Model 1: • from BH 35 cm Model 3: • from BH 35 cm
Curved back plate Model 1 Firm curved back plate, BH+2 cm; cavity: 15 mm (015) 30 mm (030) 50 mm (050)	Firm curved back plate, BH+10 cm; cavity:	Firm curved back plate, BH+5 cm; cavity:	Back extension up to 17.5cm, with detachable head pad; weight saving in comparison to a head rest ca. 1000 g Only in combination with curved back plate, not possible for head rest (N° 6861) and foil for curved back plate (N° 2527). Unsuitable as a headrest for the transport of a disabled person in a passenger vehicle!	Restrictions in combination with curved back plate • from SW28 with standard back angle 90°(6237) • from SW30 with adjustable back angle (6109 / 6231 / 6107) Model 1: • from BH 35 cm Model 3: • from BH 35 cm
Curved back plate Model 1 Firm curved back plate, BH+2 cm; cavity: 15 mm (015) 30 mm (030) 50 mm (050)	Firm curved back plate, BH+10 cm; cavity:	Firm curved back plate, BH+5 cm; cavity:	Back extension up to 17.5cm, with detachable head pad; weight saving in comparison to a head rest ca. 1000 g Only in combination with curved back plate, not possible for head rest (N° 6861) and foil for curved back plate (N° 2527). Unsuitable as a headrest for the transport of a disabled person in a passenger vehicle! N° 686069	Restrictions in combination with curved back plate • from SW28 with standard back angle 90°(6237) • from SW30 with adjustable back angle (6109 / 6231 / 6107) Model 1: • from BH 35 cm • only with BH+5 cm
Curved back plate Model 1 Firm curved back plate, BH+2 cm; cavity: 15 mm (015) 30 mm (030) 50 mm (050) N° 693 Seat cushions (all co	Firm curved back plate, BH+10 cm; cavity: □ 15 mm (115) □ 30 mm (130) □ 50 mm (150) BH+20 cm; cavity: □ 15 mm (215) □ 30 mm (230) □ 50 mm (250) N° 693 vers with zippers and changea Standard cushion Synthetic foam for firm and comfortable seating □ 3 cm (03)	Firm curved back plate, BH+5 cm; cavity:	Back extension up to 17.5cm, with detachable head pad; weight saving in comparison to a head rest ca. 1000 g Only in combination with curved back plate, not possible for head rest (N° 6861) and foil for curved back plate (N° 2527). Unsuitable as a headrest for the transport of a disabled person in a passenger vehicle! N° 686069 Cover design Breathable cover black (20) blue (21) red (22) grey (23) green (24) yellow (25)	Restrictions in combination with curved back plate • from SW28 with standard back angle 90°(6237) • from SW30 with adjustable back angle (6109 / 6231 / 6107) Model 1: • from BH 35 cm Model 3: • from BH 35 cm • only with BH+5 cm



piece - pcs pair - P net price - NP additional charge - AC lower leg length - LLL cf. - configuration

Side guards		
Standard side guard	Clothes guard	Arm rest
		CHILLIE .

Leg support with foot plate					
Model 1	Model 2	Model 3	Model 4	Model 5	
		ATTENTION: not for patients with spastic desease	ATTENTION: not for patients with spastic desease	200	

Measuring the lower leg length					
Manufacturer data	User data	Retailer data	cushion thickness		
Our data for the possible lower leg length are: The maximum or rather mi-	user:	When ordering, please indicate TWO measures:	egth (LLL)		
	hollow of the knee to the floor (=LLL), measured at a vertical leg position of 90°	• 1. the real LLL of the user	lower leg length distance seat/foot		

Example		
Our data	Your data	We are assembling
In the order form, we are	The real lower leg length of	Using your data, our technicians are calculating a distance of 26 cm between the top edge
5 5	0 "	of the seat to the top edge of the foot plate. Therefore, the foot plate will be mounted to
"possible distance from		the position of 26 cm, measured vertically.
top edge seat to top edge	The thickness of the	At a cushion thickness of only 3 cm, our technicians would mount the foot plate to a distance of 28 cm
foot plate at internal moun-	cushion used by you	from the top edge of the seat to the top edge of the footplate instead.
ting of leg support = min.	amounts e.g.: "CT = 5 cm" .	
3.5 up to max. 30 cm".		

Push handles				
Standard		Extendable		Push bar
short handle (5 cm)	long handle (11 cm)	short handle (5 cm)	long handle (11 cm)	





Back cushions (all covers with zippers and changeable)				
	Standard cushion	Anatomical back cushion	Cover design	Standard cushion
□ No back cushion (please tick if no cushion is required) □ Back cushion WITHOUT COVER	Standard cushion for curved back plate, 3 cm thick, with zipper, breathable cover (see options on the right)	ble cover (see options on the right) Cavity 3 cm (04) 5 cm (06) Not possible with adjustable sling system N°6705	☐ black (20) ☐ blue (21)	Standard cushion for back cover , 3 cm thick with zipper and straps, breathable cover
N° 998501 ADDITIONAL COVERS for cushions as configurated on the right □ 1 cover (01) □ 2 covers (02)		N° 8911 ☐ Additional cover for anatomical back cushion as configurated	and orange will be combined with GREY nylon, the colours black and grey with BLACK nylon.	
N° 85	N° 8517	N° 891110	N° 8517/8911	N° 8514

Side guards					
Standard side guard	Clothes guard	Arm pad			
☐ Straight, adjustable in height incl. insulation protection pads	Component of synthetic and aluminium parts incl. insulation protection pads	24 cm, adjustable in height			
N° 4525	N° 5024	N° 452600			

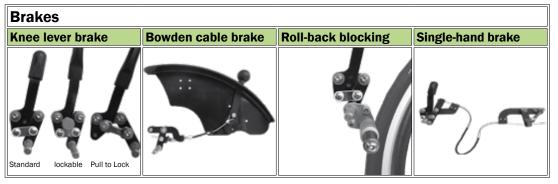
Leg support with foot rest (incl. calf belt, adjustable in height-, depth- and angle)				
Model 1	Model 2	Model 3	Model 4	Model 5
[] J	☐ External mounting, undi-	, , , , , , , , , , , , , , , , , , ,	,	☐ Similar to model 2, addi-
, ,	vided foot rest, hinged side-			tionally turnable outwards
wards	wards	wards, straight frame from	wards	
Possible distances: 'Seat/	Possible distances: 'Seat/	SW 30 cm Possible distances: 'Seat/	Possible distances 'Seat/	Possible distances 'Seat/
Foot plate' measured	Foot plate measured	Foot plate' measured	Foot plate measured	Foot plate' measured
WITHOUT SEAT CUSHION:	WITHOUT SEAT CUSHION:	WITHOUT SEAT CUSHION:	WITHOUT SEAT CUSHION:	WITHOUT SEAT CUSHION:
2.5-30 cm	30-46 cm	2.5-30 cm	30-46 cm	30-46 cm
N° 403601	N° 403610	N° 403602	N° 403612	N° 403611

Leg support options					
Heel cups	Locking mechanism				
for self-assembly, black	☐ Locking mechanism for leg support models with undivided foot rest				
N° 4020	N° 400902				


Push handles								
Standard	Extendable push handles	S	Push bar					
Long handle (see on the pictures), firm, 4 cm above back height	•		☐ Push bar incl. extendable push handles with long handles					
Short handle (see on the pictures) 4 cm above back height Not in combination with	Cranked ☐ 15 cm (05) ☐ 25 cm (06)	Extendable push handle with short handle (cf. on the left)						
N° 623703		Not in combination with drum brake! N°65+ 623702	N° 6550					



piece - pcs pair - P net price - NP additional charge - AC lower leg length - LLL cf. - configuration



Brake lever extension						
Cover	Ball knob	Golf ball knob				
		P				







Brakes						
Knee lever brake		Bowden cable brake	Drumbrake	Single-hand brake		
N° 3525 ☐ lockable in activated or deactivated position	□ Pull to lock	Bowden cable brake, integrated in activity side guards Only with activity side guards N° 5024 N° 3531 Roll-back blocking Averts automatically the risk of rolling backwards without affecting forward movements Recommended for a user weight up to max. 70 kg	for standard-, profile- or lightweight wheels (N° 2130/31/81), incl. brake lever for the attendant	Knee lever brake with sing- le hand control Mounting left (01) right (02)		
N° 3513	N° 3529	N° 3526	N° 220036	N° 3509		

Brake lever extension			
Straight 6 cm	Cranked 12 cm		
Straight, 6 cm	Cranked, 12 cm ☐ with top cover		
N° 3510	N° 3515		
Straight, 6 cm with ball knob with golf ball knob	Cranked, 12 cm □ with ball knob □ with golf ball knob		
N° 3512	N° 3516		

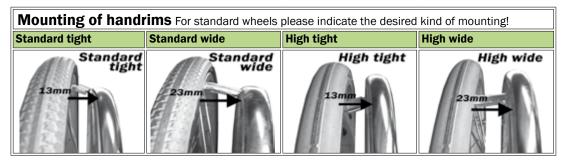
Wheel size, wheel camber and degree of activity							
Wheel size /	/ Seat de	pth (Recomn	mendation in bold)	Wheel camber		Degree of activity	
Size in inches	Seat depth	Frame Standard	Frame extension by 4cm backwards	Wheel camber Standard Wheels □ 0°	Wheel camber Drum brake	☐ Position 1, very active ☐ Position 2, standard setting (if not specified) ☐ Position 3, very passive	
□ 22"	26 / 28	20" / 22"	-	□ 2°	2°(not recommended)	The degree of activity corresponds to the axle plate position (see left)	
□ 24"	30 / 32	22" / 24"	20" / 22"	□ 5° □ 8°	☐ 8° ☐ 8° ☐ The combination of certain compo	The combination of certain components might cause restrictions;	
	34 / 36	22" / 24 "	22" / 24"			in this case the next possible degree of activity will be chosen.	
	38	22" / 24"	22" / 24 "				

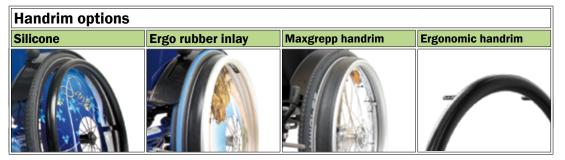
Wheels	Wheels							
Standard wheel	Profile wheel	Lightweight wheel with standard hub	Lightweight wheel with drum brake hub	Double handrim				
□ All-round wheel Additional weight of approx. 900g/wheel compared to lightweight wheels	☐ Unity of handrim and rim, reduces the risk of finger injuries Additional weight of approx. 800g/wheel compared to lightweight wheels	Very lightweight, incl. aluminium handrim Weight reduction of approx. 900g/pair compared to standard wheels THE STANDARD HUB IS	`					
N° 2130	N° 2131	N°2176	N° 2181	N° 26				



piece - pcs pair - P net price - NP additional charge - AC lower leg length - LLL cf. - configuration











Tyres							
Pneumatic	Flat free	Design	Performance				
☐ Standard tyres 1 3/8"	(grey) (11) ☐ Standard tyres 1 3/8"	Schwalbe Right Run 1" pneumatic (blue/black) (14) Schwalbe Right Run 1" pneumatic (red/black) (15) Only for 24" wheels	1 ", pneumatic (black),				
	lightweight wheels!	_	wheels				
N° 20	N° 23	N° 2024	N° 2012				

Handrims / Handrim options						
Mounting and material	Mounting on lightweight wheels	Ergonomic handrim	Design handrims			
☐ Standard / tight	☐ Standard / tight	☐ handrim with ergonomic	☐ Aluminium handrims			
☐ Standard / wide	☐ Standard / wide	handrim profile, black ano-	coated in frame colour			
☐ High / tight	☐ High / tight	dized with built-in rubber				
☐ High / wide	☐ High / wide	grip				
	Material: Alu, silver anodized.					
Material:	Selection standard, high or	only for 24" wheels				
☐ Stainless steel (01)	26" not possible with light-					
☐ Alu, silver anodized(75)	weight wheel drum brake					
N° 30	N° 3075	N° 342424	N° 303000			

Handrim options					
Silicone	PVC	Ergo rubber inlay	Maxgrepp handrim		
Detachable silicone cover, black (soft surface) ☐ for standard wheel (20-24) ☐ for profile wheel (02) ☐ for lightweight wheel (05) N° 32	black PVC, (Tetra Grip) Only for standard and light- weight wheels		Allows pushing with the heel of hands (soft surface), only for standard and lightweight wheels		
For double handrim	For double handrim	13 mm			
Detachable silicone cover, black ☐ for inside rim ☐ for outside rim ☐ for opposing side	le handrim, both handrims (inside and outside), coated with black PVC N° 262402	878 8 A			
	☐ Handrim cover for oppo- sing side of the double hand- rim, coated with black PVC				
N° 3205	N° 262401	N° 3201	N° 34		


Spoke cover	Design Decors (Net prices are not discountable)				
Transparent	Please specify the desired mo	odel of the corresponding man	ufacturer:		
☐ transparent (00)	□ www.blueprince.de	see specify the desired model of the corresponding manufacturer: www.blueprince.de www.speichen-schutz.de com ignormalized in the corresponding manufacturer: www.wheelchairgadgets.com ignormalized in the corresponding manufacturer: www.wheelchairgadgets.com ignormalized in the corresponding manufacturer:			
N° 25	N°2525	N°2526	N°2527	N° 2527	



piece - pcs pair - P net price - NP additional charge - AC lower leg length - LLL cf. - configuration

Caster wheels				
Standard PU	Standard solid rubber	Standard pneumatic	Design PU	Design solid rubber











Caster wheels				
Standard PU	Standard solid rubber	Standard pneumatic	Design PU	Design solid rubber
Polyurethan: □ 4" (2812) □ 5" (2805) □ 6" (2803)	Solid rubber: 4" (2804) 5" (2809) 5.5" (2802) 6" (2811)	Pneumatic, grey:	Polyurethane, transparent, with LEDs: □ 4" (2820) □ 5" (2834)	Solid rubber black, with alu rim 4" (2835) 5" (2836)
Caster forks				
Standard aluminium	Design aluminium	Hemi-Adapter	Quick release axle	Additonal set
☐ Alu fork, black anodized	☐ Alu fork, coated in frame colour	to reduce the front seat height around \(\subseteq 25 \text{ mm (40)} \) (only in combination with 5" casterl) around \(\supseteq 40 \text{ mm (41)} \) See table p. 14	☐ Alu caster fork with quick-release axle (see left side) Not possible with Outdoor	Additional set of change able caster wheels (incl. caster and fork) (N° 2721) inc caster wheel and caster for (see left side) Please indicate the desire wheel N°:
(a) (b)			Front End, track fixation or locking 2850/2851	Only possible with N° 2721 Not possible with Outdoo Front End, track fixation o locking 2850/2851
N° 2826	N° 2829	N° 2805	N° 2721	N° 2830
Steering options				
Single-hand steering	Track fixation	Locking		
Mounting ☐ left (51) ☐ right (52)	☐ Caster wheel track fixation (straight)	Locking mechanism for track fixation		
Not possible with bowden cable brake N° 3531	Not possible with N°2721, N°2830	Not possible with quick release axle N°2721, N°2830		
N° 26	N° 2851	N° 2850		
Frame options				
Anti tipper	Wheel base extension	Outdoor-Front-End	Splash guard	
Swingaway installation Mounting right left pair	☐ Wheel base extension approx. 10 cm to the back Not approved for transport in a disabled person transport vehicle!	Outdoor Front End, adjustable in width and length, facilitates significantly active and passive driving on soft or rough surfaces, incl. mounting aid		

Frame options							
Water bottle	Step tube	Crutch holder	Baggage holder				
☐ Water bottle 750 ml light PET-bottle, incl. holder Stabilizer bar required!	Mounting □ right □ left □ pair	Mounting □ left □ right □ pair	☐ Transport aid, aluminium, mounted on leg support				
N° 790101	N° 7400	N° 7101	N° 910110				

N° 599520

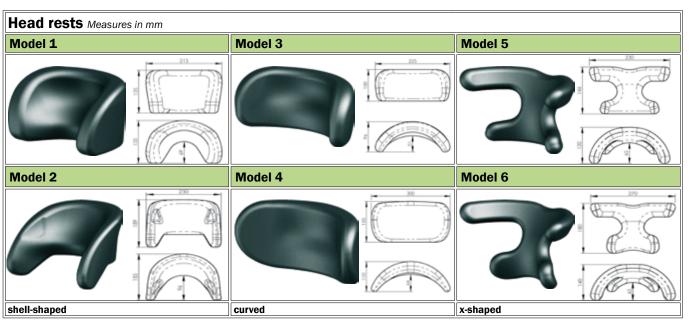
N° 59951212

N° 7215

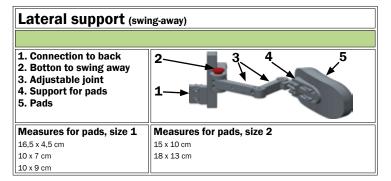
N° 7601



piece - pcs pair - P net price - NP additional charge - AC lower leg length - LLL cf. - configuration













Positioning aids Here you will find a small sele possibilities and further equipment in the separate or		d more positioning aids, co	orresponding mounting
Separate order form	2-point pelvic belt	4-point pelvic belt	Head rests with holder
PLEASE REGARD On the separate order form "Positioning aids" you will find many different products for positioning,	☐ with plastic fastener ☐ with metal fastener	☐ with plastic fastener ☐ with metal fastener	All models incl. stabilizer bar
belts, fixations and corresponding connections, abduction wedges,	The size is determined by us according to the chosen wheelchair measurements.	The size is determined by us according to the chosen wheelchair measurements.	
• side truss pads,	N°780502	N°780504	curved large
head rests, and more	Chest-shoulder belt	Protection cap	☐ Modell 5, (25) x-shaped small
Order form "Positioning aids", available in download area.	☐ Chest-shoulder belt without zipper	protection cap for metal fastener	☐ Modell 6, (26) x-shaped large
On the order form refer to this new wheelchair order/enquiry.		Makes independent opening for the patient difficult.	

N°78050210

N°6861..

Lateral support (from back height 30 with extendable push handles, from back height 35 with standard push handles)						
Holder	Pad		Extensions			
Holder adjustable, size 1, incl. linkage, without pad ☐ left side (01) ☐ right side (02)	Attention: Cushions for size 1 can only be mounted on truss pads size 1.	for truss pad size 2 Attention: Cushions for size 2 can only be mounted on truss pads size 2.	Additional extension of joint for size 1 (3,8 cm) (0103) 1 St. 2 St.			
N°685901	1 pcs. 2 pcs.	1 pcs. 2 pcs.				
Holder adjustable, size 2, incl. linkage, without pad ☐ left side (01)	10x9 cm (05)	18 x 13 cm (05)	for size 2 (5,5 cm) (0203) 1 pos. 2 pos. □ □			
☐ right side (02)						
N°685902	N°685901	N°685902	N°6859			

N°7810

Therapy tables Adjustable in height and distance, plugged under arm rests on both sides. Arm pads required!						
Acrylic glass	Beech wood (varnished)	Design				
☐ Size 1 45 x 36 cm	□ Size1, 40 x 50 cm	☐ Number of design for plexiglas therapy table ac-				
N° 920710		cording to wheelchairgadgets.com				
☐ Size 2 59 x 45 cm	N° 920713					
N° 920711	☐ Size 2, 50 x 60 cm					
☐ Size 3 70 x 50 cm	30 x 30 dili					
N° 920712	N° 920714	N° 920099				

Transport brackets	
Compatibility with Outdoor-Front-End	Transport brackets
Please tick appropriate box if number N°58507423 was selected (Without tipping an appropriate box, delivery will be without compatibility to additional systems): Outdoor-Front-End (restraint brackets at the front) Neither Restraint brackets must be replaced by a subsequent fitting of an Outdoor-Front-End	☐ Transport brackets (4 pieces) for transportation in a handicapped accessible passenger car CRASH TESTED
	N°58507423



piece - pcs pair - P net price - NP additional charge - AC lower leg length - LLL cf. - configuration seat width - SW seat depth - SD back height - BH customized product discount - CPD

Configurations and Adjustments

Axle plate bore holes alter the seat height by ±2 cm each

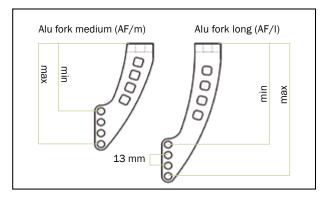
All specifications measured WITHOUT cushions!

The mounting of a short or a long caster fork depends on the desired measures indicated above.

Lower leg length: The maximal LLL possible results from the formula "chosen seat height front minus steering wheel diameter". Larger LLL are possible dependent on the chosen seat depth, the size and position of the rear wheel and the depth adjustment of the foot rest. The setting range for the "internal mounting" of the leg support is 2.5-30 cm, for external mounting 29.5-46 cm.

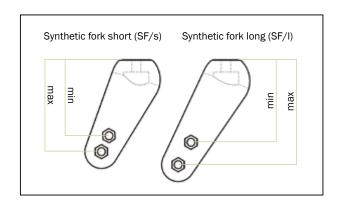
Please note: When using the Hemi-Adapter (N $^{\circ}$ 280540/41) for the caster connection, the values for the front seat height of the table below are reduced by 2.5 and 4 cm, respectively. **Please also note the possible rear seat height.**

All specifications ±5 %

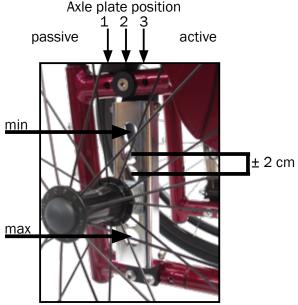


Alu fork	Seat height front			
	Min.	Max.		
4" AF/m	39.5	43.5		
4" AF/I	43.5	47.5		
5" AF/m	41	45		
5" AF/I	45	49		
5.5" AF/m	43	45.5		
5.5" AF/I	45.5	49.5		
6" AF/m	43.5	46		
6" AF/I	46	50		

Seat height back (measured WITHOUT Seat cushion and seat inclination)					
rear wheel	Min.	Max.			
20"x1"	34	44			
20"x1 3/8"	35	45			
22"x1"	36	46			
22"x1 3/8"	37	47			
24"x1"	38.5	48.5			
24"x1 3/8"	39.5	49.5			



Synthetic Caster fork	Seat height front	
	Min.	Max.
4" SF/s	39.5	41
4" SF/I	40.5	42.5
5" SF/s	42.5	42.5
5" SF/I	43.5	45.5
5.5" SF/s	43	43
5.5" SF/I	42.5	44.5
6" SF/s	43.5	43.5
6" SF/I	45	45







Electric drives and systems								
Recommendations	AAT systems	Alber systems	Restraint systems	Information				
For all listed electric aids we recommend casters of 6" or higher Please regard the respective mounting specifications given on the homepages indicated on the right	Jump alpha is suitable for the following AAT systems: 1. max-e (electric drive) 2. v-max (pushing and braking aid) 3. s-max (stair aid) More information on www. aat-online.de	Jump alpha is suitable for the following Alber systems: 1. scalamobil (stair aid) 2. viamobil (pushing and braking aid) 3. viamobil eco (pushing and braking aid) 4. e-fix (electric drive) 5. e-motion (power assisting driving aid) More information on www.alber.de	The mounting of restraint systems according to DIN 75078-2 and ISO 7176-19 is possible. The mounting is carried out by the manufacturer. Please contact us for more information!	The direct linkage of hooks/ straps to the frame is possible Additionally you need an extended hip belt as well as matching restraint systems from specialized trade. Restrictions or adjustments according to the build on the final setting of the wheelchair lies in the res- ponsibility of the providers of the additional systems.				

Configurations and Adjustments $_{\text{All specifications}}$ $_{\pm 5}$ %

Combination possible



Combination possible with restrictions



Combination not possible

		Seat width							
Wheel size	Frame	24 cm	26 cm	28 cm	30 cm	32 cm	34 cm	36 cm	38 cm
20", 22"	Size 1 Length 504 mm								
22", 24"	Size 2 Length 529 mm								
22"*,24"	Size 3 Length 549 mm								

^{*}not recommended with abducted frame

		Seat depth						
Wheel size	Frame	26 cm	28 cm	30 cm	32 cm	34 cm	36 cm	38 cm
20", 22"	Size 1 Length 504 mm						\times	\times
22", 24"	Size 2 Length 529 mm	!	Ţ.					X
22"*,24"	Size 3 Length 549 mm	Į.	Ī	Ī				

^{*}not recommended with abducted frame

Rear and caster wheel combinations						
Wheels	Frame size 1	Frame size 2	Frame size 3			
20"x1"	4", 5" 5.5"*, 6"*					
20"x1 3/8"	4", 5", 5.5"*, 6"*					
22"x1"	4", 5", 5.5"*, 6"*	4"-6"	4"-6"			
22"x1 3/8"	4", 5", 5.5"*, 6"*	4"-6"				
24"x1"		4", 5" 5.5"*, 6"*	4"-6"			
24"x1 3/8"	4", 5" 5.5"*, 6"* 4", 5" 5.5", 6"*					
*Only with axle plate position 1 ,2 or footplate above steering wheel						



Terms and conditions

 Preface and Scope
 (1) Our terms and conditions apply exclusively. Any deviating, opposing, or complementing terms and conditions on the part of the business partner do not form integral part of contract unless explicitly approved of by us. There are no exceptions to the consent requirement, which also applies in cases where we conduct deliveries without restrictions while aware of the business partner's terms and conditions.

terms and condutions.

(2) Agreements made in the individual case with the purchaser (including side-agreements, supplements, and alterations) always take priority over these terms and conditions. A contract or our confirmation - both in written form - are authoritative for the content of such arrangements.

(3) Any legally relevant declarations and notifications the purchaser submits to us after conclusion of the contract (e.g. setting of deadlines, notice of defects, declarations of rescission or abatement) require the written form to be valid.

(4) Any information on the application of legal regulations serves the mere purpose of clarification. All regulations are legally binding without any such clarifications unless explicitly altered or excluded in these terms and conditions.

All prices are ex works, excluding insurance and packaging. The prices are net prices; the value-added tax is stated and charged separately according to the legally binding rate at the time of invoicing. The prices valid on the day of delivery are binding unless explicitly arranged otherwise.

SORG's offers are invitatio ad offerendum (invitations to treat). Ordering goods counts as an obligatory offer of contract on the part of the purchaser. Unless the order suggests otherwise, we have the right to accept this contract offer within two weeks time after reception. The acceptance of an offer of contract is effected by the confirmation of the order.

4. Terms of Payment

 $(1) \ Provided \ that no other agreements exist, payment is to be made by paying in advance - 50\% at placing of order, 50\% pre-delivery of goods. The purchaser bears any costs arising from transactions of the provided by the provided by$ tions or discounting.

tions or disconning.

(2) If a 30-day payment deadline is exceeded, a delay rate of 8% on top of the respective base rate of the European Central Bank falls due without the need for prior notices. Beyond that, the purchaser is charged 3, € for any reminder sent. We reserve the right to make use of the commercial due rate according to § 353 HGB. A higher damage for delay may be enforced via a suitable

All current price lists are generally valid until March 31 of the respective year, or until new price lists are published. The latest version of the price list will always be provided on our homepage. Offers older than 3 months at that point expire and must be replaced with new offers and prices.

6. Time of Delivery and Delay

We state the terms of delivery when accepting the order. The delivery date is non-binding and has mere guideline value - especially with regard to customised products. The terms for delay in delivery are defined by legal regulations. In any case, a writing notice issued by the purchaser is necessary for them to take effect.

7 Force Majeure (Act of God)

7. Force Majeure (Act of God) (1) SORG, is not to be held responsible for the following delays of delivery. This also applies if these causes occur with respect to legal representatives, auxiliary persons, or deliverers of SORG: Circumstances of force majeure as well as other extraordinary events that are unpredictable and unavoidable for, and not caused by, SORG, and that only occur after ordering or reserving, and that SORG could not have known about. Moreover, this applies in case of strikes, fire, floods, labour dis-

SURIC could not nave known about. Moreover, this applies in case of strikes, fire, hoods, labour disputes, business disruptions, altered magisterial approbation and legal situation, and magisterial orders which are not due to operational risks.

(2) In the cases of paragraph 1, SORG is eligible to delay delivery/performance for the time of hindrance as well as an appropriate start-up time. If SORG thus causes unacceptable complications for the purchaser, both SORG and the purchaser are eligible to withdraw from the contract. Circumstances that only lead to a temporal and hence acceptable delay of delivery and performance are excluded from this right. The local circum fortest the properties of the contract contract. excluded from this right. The legal rights of the client remain unaffected.

8. Dispatch

8. Dispatch
We generally dispatch uncovered by insurance and at the recipient's risk. We transfer the risk of
coincidental loss or deterioration of the goods as well as delay on to the client at the moment of
passing the goods on to the forwarder, bearer, or any other person/institute responsible for deliver
y. SORG will make any effort to respect the client's wishes in terms of path and kind of delivery.
Any costs caused by this (including agreed carriage free delivery) are to be covered by the client. In the case of carriage free delivery conducted by SORG, the recipient is required to put forward any carriage costs for a refund. If the client wishes the dispatch to be delayed, any risk of loss or deterioration of the goods is carried by the recipient from the first day of readiness for dispatch. The goods dispatched are only insured upon special demand and at the cost of the recipient

9. Damage through DeliveryAngelieferte Gegenstände sind, auch wenn sie unwesentliche Mängel Upon delivery, the goods need to be checked for obvious damage in the presence of the bearer. Any damage is to be documented in a written form and co-signed by the bearer. This protocol is to be forwarded to us immediately. Delayed reclamations, or reclamations not signed by the bearer, country to the protocol is to be forwarded to us immediately. Delayed reclamations, or reclamations not signed by the bearer, cannot be taken into account.

10. Warranted Features, Receipt, and Technical Alterations

10. warranteo reatures, Receipt, and Technical Alterations Delivered objects, even with minor damage, are to be accepted by the client, even if §433.paragraph 1 BGB is not fulfilled. Partial deliveries are permissible. Features only count as warranted if explicitly designated as such. A warranty of condition can only be asserted explicitly and in a written form. SORG reserves the right for technical alterations, especially for solutions of equal or higher value. higher value.

11. Warranty for Defects
(1) SORG warrants for any defects of delivered new goods for 12 months as long as the purchaser is not the user (§§ 474, 13 BGB). Should the purchaser be the user then the warranty period is two years for new goods, for used goods 12 months. Should the purchaser also be an entrepreneur, then the liability for used items is void, as long as there is no claim for compensation according

(2) The purchaser's claim for defects presuppose that he has attended his obligation to give notice of defects on the legal grounds for his reasons of inquiry (§§ 377, 381 HGB). If defects are found during the inspection or at a later point, we are to be notified in writing without delay. The notice counts as not delayed if issued within two weeks. Posting the notice on time suffices for the keeping of the term. Independently from this obligation to inspect and give notice, the purchasel

is to report obvious defects (including wrong and short delivery) within two weeks upon delivery (again, posting the notice on time suffices). If the purchaser misses the proper inspection and/or notice of defects, we do not warrant for the reported defects. If the delivered good is defected, we may choose to conduct supplementary performance either by repairing the defect (subsequent improvement) or by delivering flawless goods (compensation delivery). Our right to refuse the chosen method of supplementary performance on the respective legal grounds remains

(3) Our liability for defects expires when alteration or maintenance works are done by the client or a third-person-party without our prior written permission. Consequences of excessive strain, negligent or incorrect handling, and violent damage are excluded from the warranty for defects.

(1) With respect to compensation - regardless of the legal cause - SORG is only liable in case of malice and act of gross negligence. In case of slight negligence, SORG is only liable for damage of life, body, health, and for damage caused by the negligence of an essential contractual obligation (an obligation whose fulfilment make the proper realisation of the contract possible in the first place and in whose fulfilment the contract partner regularly trusts and can trust). In this case, however, our liability does not exceed the covering of predictable, typically occurring damage.

(2) A free right to termination on the part of the purchaser (acc. to § 651, 649 BGB in particular) is precluded. Otherwise, the usual prerequisites and legal consequences apply

13. Costs of Supplementary Performance

Costs of supplementary performance cannot be charged on SORG's account.

14. Voluntary Withdrawal of Goods SORG is not obliged to take back any delivered end products or parts thereof. If SORG voluntarily decides otherwise in individual cases (especially for therapeutically altered requirements oceaths), SORG refunds a maximum of 75% of the delivery costs for unused parts whose delivery does not date back more than three months. There is no legal obligation concerning withdrawal in this respect. Deliveries which date back more than three months as well as sewed parts and outcome of the delivery costs of the ball because of the second of the delivery cases. customised products are not returnable. A copy of the delivery note or the bill serves as proof of

15. Reservation of Ownership

Goods delivered by SORG remain the property of SORG until any obligations from the parties' business contract on the part of the purchaser have been redeemed. This also applies if SORG has adapted individual or all claims into a running account which has been balanced and acknowledged. The purchaser has the right to dispose of the goods in the proper course of business. The purchaser hereby yields all claims to SORG which arise from the resale against the purchaser or third parties. The purchaser is authorised to withdraw these claims even upon conveyance. SORG's right to withdraw the claims remains untouched. However, SORG is obliged not to withdraw the claims as long as the purchaser complies with his duty of payment and any other duties. SORG has the right to demand that the purchaser makes known the yielded claims and their debtors, that he provides all information necessary for conveyance, and that he claims and their debtors, that he provides all information necessary for conveyance, and that he hands in all associated documents. As long and insofar the reservation of ownership is intact, the purchaser must not transfer any goods for securing or bailment without SORG's permission. The purchaser may process or alter the goods for the benefit of SORG exclusively. If processed with other goods which do not belong to SORG, SORG obtains co-ownership of these new goods in relation to the invoice value to the cost price of the other processed goods. If a third party interferes with SORG's ownership, the purchaser is to notify SORG immediately. The purchaser must not make any agreements with other purchasers which may exclude or limit SORG's rights. In particular, the purchaser must not make any agreements which destroy or limit the advance assignments to SORG. If the estimated value of the existing guarantees exceeds the claims to be ensured by more than 20%, SORG is insofar obliged to release by request of the purchaser.

16. Copyright Protection

The SORG conveys any images, drawings, indications of weight or measurements, technical documentations, or other product descriptions and documents (including electronic ones), the respective indications only apply if explicitly stated that they do. SORG reserves ownership and copyright of all these documents. They may only be made available to third parties upon SORG's explicit permission.

17. Place of Fulfilment, Place of Jurisdiction, and Severability Clause
(1) The law of the Federal Republic of Germany applies for these Terms and Conditions and all legal relations between us and our business partners. All international and supranational (contractual) legal systems, the UN Convention on Contracts for the International Sale of Goods in particular, are hereby excluded. Prerequisites and effects of the reservation of ownership acc. In particular, are inereby excluded. Preference and effects of the fester auton of ownership act to no. 15 are subject to the right of the respective storage location of the good if the choice of law made in favour of the German law is illegitimate or ineffective. The only place of jurisdiction (also on an international basis) for any disputes arising directly or indirectly from the contractual relationship is, according to German Commercial Code, our office in Oberhausen-Rheinhausen, Germany, However, we also have the right to file a suit concerning the general jurisdiction of the

(2) If any clause in these Terms of Conditions should turn out to be ineffective, this does not affect the effectiveness of all other clauses.

Technical alterations and misprints reserved. As of: January 2017 SORG Rollstuhltechnik GmbH + Co. KG Benzstr, 3-5, 68794 Oberhausen-Rheinhausen / Germany Phone +49 7254 / 9279-0 Fax +49 7254 / 9279-10 info@sorgrollstuhltechnik.de, www.sorgrollstuhltechnik.de